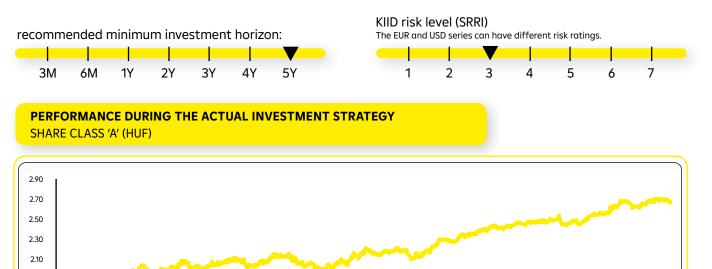
11.(3	44 45 1	+1.57	10 AL	12.54	12		Reference date:	
12.36	+2.54	+4,52	21.87 12.34	18.92 A 18.53 A	10	N	28.02.2025.	
27.87	+8.92	+21.3	8.95	化用人				
LAST	CHG	+3.82 X	37.10 Last	146		28 67	C D D C F C C C C C C C C C C C C C C C	
12.34	+1.58	+1' 🖹	97.22		-1.12	u 41		
8.95	+9.94 🔺				+1.87 1	50 40 56 40		
	+1.46	.62	63.11 4,35	19.63	-8.83	13 10 15 15		
37.19	+3.76	+3.92	12.83	+12.77	-3.53 -7.98		2221	
97.22		+1.87	op 23	+8,43	4.81	15 U		

Raiffeisen Forte Fund

Raiffeisen Forte Fund is an actively managed multi assets balanced fund. With its portfolio investors can benefit from the performance of equities selected by the fund manager and the global bond markets. The target equity weight is 60% which consists of companies selected by a value-based equity analysis method.



1.70 12.30.2021. 06.30.2022. 12.31.2022. 06.30.2023. 12.31.2023. 06.30.2024.

INTRODUCTION OF THE FUND

1.90

share classes	A series	E series	U series		
Currency	HUF	EUR	USD		
investment stra- tegy inception date	30.12.2021	30.12.2021	30.12.2021		
ISIN	HU0000703699	HU0000727920	HU0000727938		
price	2,671105 HUF 1,343156 €		1,265303 USD		
share class net asset value	16 773 083 346 HUF	25 859 757 €	9 387 365 USD		
total net asset value	32 543 832 128 HUF				
category	total return fund				

Dávid Pekár, the fund's portfolio manager





RETURN	3 month*	6 month*	1 year	3 year	5 year	Since actually investment strategy
"A" series (HUF)	-0,54%	7,10%	11,80%	11,89%	-	9,64%
"E" series (EUR)	1,92%	5,34%	9,06%	12,10%	-	9,11%
"U" series (USD)	1,52%	1,79%	7,91%	12,31%	-	8,72%

DEVIATION	3 month*	6 month*	1 year	3 year	5 year	Since actually investment strategy
"A" series (HUF)	5,98%	6,70%	6,48%	9,34%	-	9,29%
"E" series (EUR)	5,09%	5,75%	5,92%	8,52%	-	8,54%
"U" series (USD)	7,33%	6,71%	6,98%	10,92%	-	10,98%

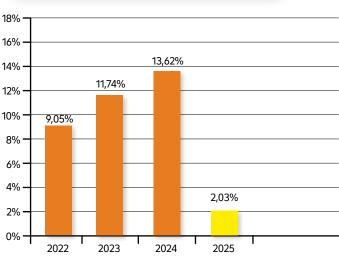
*in-year figures, not annualized.

Past performance is not garantee of future performance.

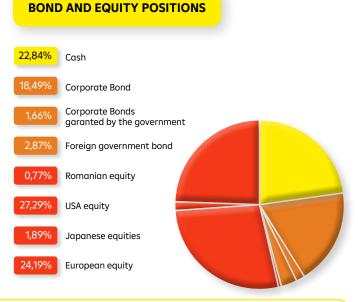
TOP EQUITIES

UNIBAIL	France	Commercial properties
AT&T	USA	Telecommunication
CARMAX	USA	Vehicle industry
СТР	Netherlands	Commercial properties
ESSITYB	Sweden	Healthcare
DHT HOLDINGS	Norway	Oil tankers
NOKIAN TYRES	Finland	Tyre industry
ALSTOM	France	Rolling stock manufacture
SSAB	Sweden	Steel industry
CONCRATE PUMPING HOLDINGS	USA	Concrate pumping

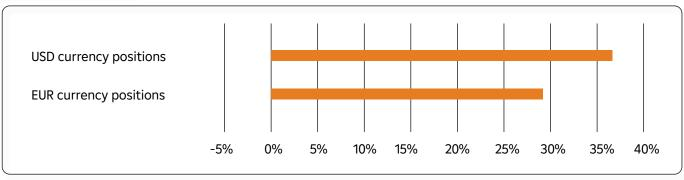
RETURNS FOR THE LAST 5 YEARS AND THE CURRENT YEAR "A" SERIES HUF



Past performance is not garantee of future performance. The 2025. data is not annualized.



FUTURES POSITION



Disclaimer

The information provided in this document is only for informative purposes, it is not complete and does not count as an offer, investment or audit counselling. Raiffeisen Investment Fund Ltd. is in no way responsible for the information, fact, news, their completeness or inaccuracies, their changes occurring in the meantime, and the consequences of its usage causing any monetary and non-monetary damage.

28.02.2025.

The information, fact, news and any interpretation, explanation, observation, statement represents Raiffeisen Investment Fund Ltd.'s professional opinion at the moment of the creation of this document, it does not contain any guidance concerning future trends, any change in expectations, monetary, economical nor market conditions. Before making any investment decision, read and inform carefully about the investment policy, distributional charges and possible risks concerning the investment from the IF's Key Investor Information Document and the official Prospect, which are available at the place of distribution and on the official website of the investment fund (alapok.raiffeisen.hu). This document is considered as marketing communication according to Kbftv 4. §, (1) paragraph 55, point the manager of the funds is Raiffeisen Investment Fund Ltd., (H–EN–III-187/2015.), distributor is Raiffeisen Bank Zrt. (22/1992., member of BET - Budapest Stock Exchange).

