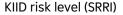


The portfolio consists of commercial real estates and the investors can benefit from the property management and from the property rental. More than half of the portfolio consists of office buildings located in Budapest almost 30% of the assets are invested in shopping centres. The rest of the portfolio consists of industrial and logistic buildings located in the agglomeration and in countryside cities.

Recommended minimum investment horizon:



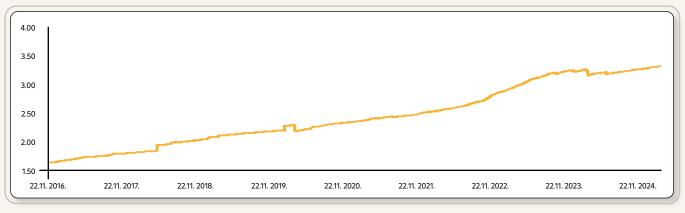


The EUR and USD series can have different risk ratings.



The risk rating of real estate funds can only be 6 or 7 because the underlying assets are not revalued daily.

PERFORMANCE DURING THE ACTUAL INVESTMENT STRATEGY SHARE CLASS 'A' (HUF)



Past performance is not garantee of future performance.

INTRODUCTION OF THE FUND

Share classes	A series	D series	U series	A "180" series	D "180" series	U "180" series	
Currency	HUF	EUR	USD	HUF	EUR	USD	
Investment stra- tegy inception date	15.08.2005.	22.11.2016.	09.01.2017.	26.03.2020.	26.03.2020.	26.03.2020.	
ISIN	HU0000707864	HU0000717954	HU0000719190	HU0000724828	HU0000724802	HU0000724810	
Price	3,453939 HUF	1,513580 €	1,595522 USD	1,495545 HUF	1,164524 €	1,337201 USD	
Share class net asset value	19 748 553 735 HUF	57 389 170 €	23 469 793 USD	161 226 607 HUF	671 544 €	371 136 USD	
Total net asset value	63 374 358 017 HUF						
Category	real estate fund						





Raiffeisen Real Estate Fund

RETURN	3 month*	6 month*	1 year	3 year	5 year	Since actually investment strategy
"A" series (HUF)	1,38%	2,76%	1 ,56 %	8,68%	8,16%	5,67%
"D" series (EUR)	0,52%	1,33%	-1,53%	1,07%	2,93%	5,04%
"U" series (USD)	0,66%	1,84%	-0,30%	2,69%	4,29%	6,35%

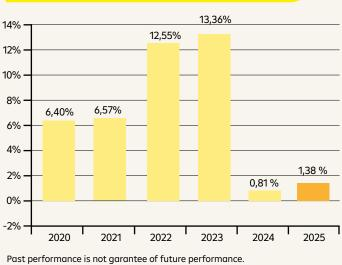
DEVIATION	3 month*	6 month*	1 year	3 year	5 year	Since actually investment strategy
"A" series (HUF)	0,65%	0,83%	3,23%	2,24%	1,87%	3,05%
"E" series (EUR)	0,58%	0,77%	3,24%	2,17%	1,82%	3,03%
"U" series (USD)	0,82%	0,91%	3,26%	2,18%	1,83%	3,16%

*in-year figures, not annualized.

Past performance is not garantee of future performance.

RETURNS FOR THE LAST 5 YEARS

AND THE CURRENT YEAR "A" SERIES HUF



The 2025. data is not annualized.

RETURN	3 month*	6 month*	1 year	3 year	5 year	Since actually investment strategy
"A180" series (HUF)	1,22%	2,57%	1,38%	8,78%	7,95%	8,35%
"D180" series (EUR)	0,49%	1,31%	-1,76%	0,94%	2,94%	3,08%
"U180" series (USD)	0,64%	1,71%	-0,47%	2,79%	5,56%	5,96%

DEVIATION	3 month*	6 month*	1 year	3 year	5 year	Since actually investment strategy
"A180" serie (HUF)	s 0,61%	0,84%	3,22%	2,41%	2,34%	2,42%
"D180" serie (EUR)	s 0,59%	0,78%	3,24%	2,18%	1,83%	1,83%
"U180" serie (USD)	s 0,80%	0,92%	3,27%	2,23%	3,25%	3,29%

*in-year figures, not annualized.

Past performance is not garantee of future performance.



TOP 5 PROPERTY

Parkway Office building, Budapest	23,60%
Rózsakert shopping center, Budapest	13,18%
Szinvapark shopping center, Miskolc	11,23%
Dévai Center Office building, Budapest	9,78%
Dana I. Industrial Property, Győr	7,45%

Disclaimer

The information provided in this document is only for informative purposes, it is not complete and does not count as an offer, investment or audit counselling. Raiffeisen Investment Fund Ltd. is in no way responsible for the information, fact, news, their completeness or inaccuracies, their changes occurring in the meantime, and the consequences of its usage causing any monetary and non-monetary damage.

The information, fact, news and any interpretation, explanation, observation, statement represents Raiffeisen Investment Fund Ltd.'s professional opinion at the moment of the creation of this document, it does not contain any guidance concerning future trends, any change in expectations, monetary, economical nor market conditions. Before making any investment decision, read and inform carefully about the investment policy, distributional charges and possible risks concerning the investment from the IF's Key Investor Information Document and the official Prospect, which are available at the place of distribution and on the official website of the investment fund (alapok.raiffeisen.hu). This document is considered as marketing communication according to Kbftv 4. §, (1) paragraph 55. point the manager of the funds is Raiffeisen Investment Fund Ltd., (H-EN-III-187/2015.), distributor is Raiffeisen Bank Zrt. (22/1992., member of BET - Budapest Stock Exchange).



Real Esteta Fund